DIRECTIONS:

How to PIN the Electronic Payment Card on the Go Program Way2Go Card App

Step 1: Download the app Go Program Way2Go Card from the app store (Apple or Android)

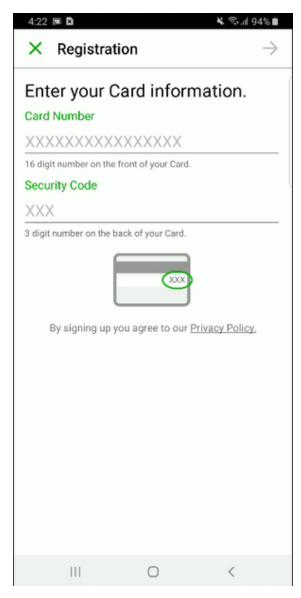
Step 2: Enroll for Online and Mobile Use

User must register your mobile app account before activating the card. Note that the mobile app and goprogram.com website use the same user logins once established. If you already registered your Way2Go card on the website, then there is no need to register on the mobile app. You can simply log in to the Mobile app to access your account.



Step 3: Registration

Enter your Way2Go card number and the three-digit security code (CVV) on the back of the card.



Step 4: Enter your Unique ID (Participant ID) and Date of Birth

9:41		?
Cancel	Registration	Next
Veri	fy your personal informatior	٦.
Unique ID >	<pre>(XXXXXXXXXXXXXXXXXXXXXXXXXXXXXXXXXXXX</pre>	
include Participa	is assigned by your State agency. Ex ant ID or case number. Please conta o not know your ID.	kamples ct your State
Date of Birth	MM/DD/YYYY	0
	CONTINUE	

Step 5: Create your User ID and Password. Make sure it meets the criteria identified.

4:24 🛲 🖪		🗙 🖘.iil 94% 🛢		
× Registratio	on	\rightarrow		
Create your User ID and password. These will be the same when you log in at GoProgram.com				
User ID				
8 to 10 letters or digits				
Password				
9 to 16 characters. Use at least one number, one uppercase letter, and one lowercase letter. The following characters may also be used !@#\$%^&*_=+{}:.?] Retype Password				
three + five?				
⊖ four				
⊖ eight				
		REFRESH		
	0	<		

Step 6: Enter your email address twice for confirmation.


4:25 🖩 🖻		1	🕻 🖘.il 94% 🗎			
× Reg	istration		\rightarrow			
	Add your email address.					
Email						
Retype Em	ail					
11		0	<			

Step 7: Select and answer a security question.



Step 8: Card activation

You will be automatically routed to the card activation screen as part of the *initial* registration process. You will need to create a 4-digit PIN number to <u>activate</u> the card.



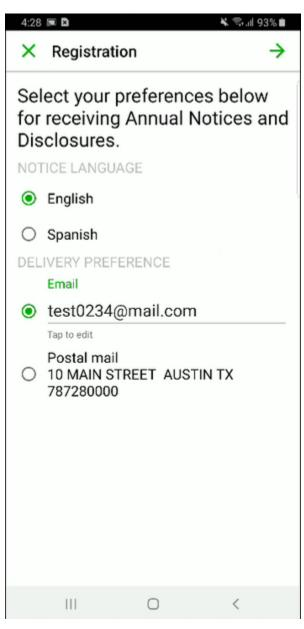
Step 9: You will need to re-enter the same PIN for confirmation.

4:29 🖩 🖻	Activatio		¥ \$5.⊪ 93%∎			
× Card Activation ✓						
Re-ente	Re-enter PIN number.					
1	2	3				
4	5	6	4			
7	8	9				
	0					
Ш	c	C	~ =			

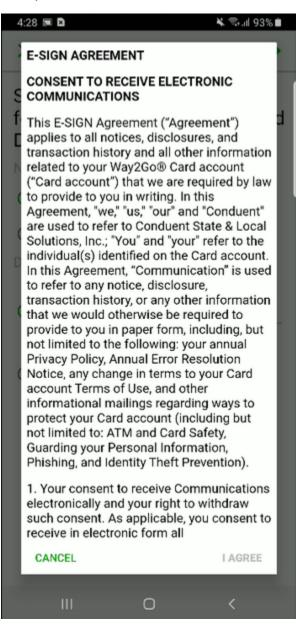
Step 10: Like the Goprogram.com website, you must select a security image to be used as authentication for future logins.



Step 11: You must select your preferred language and either email or postal mail for future notices and disclosures.



Step 12: You also have the option of agreeing to receive notices, statements, and disclosures electronically.



Step 13: Once you select agree, your Way2Go card will be activated and ready for use.